HIKVISION

DS-1618ZJ

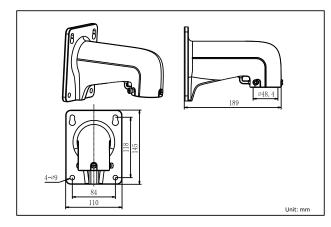
Short Arm Wall Mount Bracket



Features:

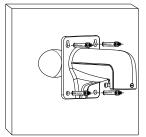
- Aluminum alloy material with surface spray treatment
- Exquisite and small design
- Design of safety rope for more convenient installation

Dimension:

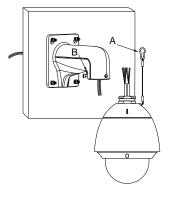


Installation Step:

1 Choose appropriate wall for bracket installation



3 Tie the safety rope to hook and thread the cable



A: Safety rope B: Hook

Note: The actual bracket may vary from the picture above.

Order Model:

DS-1618ZJ

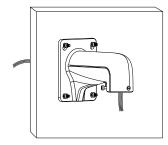
Parameter:

Model	DS-1618ZJ
Parameter	Short Arm Wall Mount Bracket
Appearance	Hikvision White
Range of Application	For speed dome wall mount
Material	Aluminum Alloy
Dimension	110×145×189mm
Weight	550g

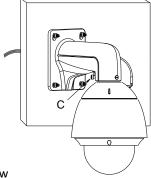
Notice:

- The bracket should be installed on plat wall
- Load capacity of pole should be more than 3 times the weight of camera and bracket
- Load capacity of clamp is 30KG

2 Thread the cable



④ Install the speed dome and screw up the set screw; installation complete



C: Set screw